

# Disclaimer



Reference to "Aton Resources", "AAN", or "the Company" refers to Aton Resources Inc., the Company listed on the TSX Venture Exchange under the symbol AAN, or any of its subsidiaries: Alexander Nubia Resources Inc., Alexander Nubia Mining Inc., Seventh Cleo Holdings, Chelsea Holdings and Canex Enterprises Inc. Other than statements of historical data and interpretations based on data, all statements that address activities, events or developments that Aton Resources believes, expects or anticipates will or may occur in the future are forward-looking statements. Forward-looking statements are commonly, but not universally identified by the use of words such as "seek," "anticipate," "believe," "plan," "estimate," "expect," and "intend", and statements that an event or result "may," "can," "should," "could," or "might" occur or be achieved, and other similar expressions. Forward-looking statements reflect the current expectations or beliefs of AAN based on currently available information.

Forward-looking statements are subject to a number of risks and uncertainties that may cause the actual results of AAN to differ materially from those discussed in the forward-looking statements, and even if such actual results are realized or substantially realized, there can be no assurance that they will have the expected consequences to, or effects on AAN. Factors that could cause actual results or events to differ materially from current expectations include, among other things, failure to successfully complete intended financings, capital and other costs varying significantly from operational and other estimates, changes in the political climate that may materially impact AAN activities, ability to secure permits that maybe required, changes in world precious or industrial metal markets, changes in equity markets, uncertainties relating to the availability and costs of financing needed in the future, equipment failure, unexpected geological conditions, imprecision in resource estimates, success of future development initiatives, competition, operating performance of facilities, environmental and safety risks, delays in obtaining or failure to obtain necessary permits and approvals from government authorities, and other development and operating risks. potential delays and uncertainties resulting from the COVID-19 pandemic on the global economy, financial markets and the mineral exploration business in particular. A forward-looking statement speaks only as of the date on which it is made and, except as may be required by applicable securities laws, AAN disclaims any intent or obligation to update any forward-looking statement, whether as a result of new information, future events or results or otherwise. Although AAN believes that the assumptions inherent in the forward-looking statements are not guarantees of future performance and accordingly undue reliance should not be put on such statements due to the inherent uncertainty therein. This property requires considerable further evaluation, which AAN's man

# Aton Overview



Aton Resources is the first international company to be issued a gold mining licence in Egypt for 19 years, since the Sukari licence was issued in 2005. As such we provide a unique entry into the Egyptian gold mining sector

This vote of confidence from the Egyptian government is a significant step forward in the development of the nation's industry and gives Aton security of tenure for up to 30 years. Aton plans to develop Egypt's second commercial gold mine at Hamama, whilst fast-tracking advanced exploration at Semna and aggressively exploring numerous other high value targets on the Concession



### **PORTFOLIO OF PROJECTS**

Aton's Abu Marawat Concession is located in the Arabian-Nubian Shield and boasts numerous gold prospects of which 7 have been drilled for a total of 65,000m. The Abu Marawat and Hamama deposits have NI 43-101 resource estimates



### UNDERDEVELOPED ARABIAN NUBIAN SHIELD

Egypt has a rich history of gold mining dating back to the Old Kingdom. With very little mining and exploration activity in recent history, the Egyptian ANS is one of the last great undeveloped terranes with well known geological potential



## WELL DEVELOPED INFRASTRUCTURE

Aton Resources has 3 permanent exploration camps across the Concession with access to power and water. Located less than 2 hours from both the Nile and Red Sea, it is close to major highways, a port, and 2 international airports



## **EXPERIENCED LOCAL AND TECHNICAL TEAMS**

Having operated in Egypt since 2007, Aton is well established in country, with extensive local Egyptian management and technical expertise. Our technical team have decades of global experience, including in the wider MENA region

# **Directors and Management Team**



# **BOARD OF DIRECTORS**



**Tonno Vahk**Chief Executive Officer

Tonno is a former derivatives and financial engineering specialist with over 25 years of experience in the financial markets. Since 2012 Tonno has been managing private equity investments in Eastern Europe, the Middle East and Africa, with a focus on mining and real estate



Assem Soliman
Director

Assem is an Egyptian business entrepreneur with vast experience in the fields of investment banking and capital markets



Anthony Clements
Director

Anthony is a former investment banker with Fox Davies Capital Limited, a London-based firm specialising in the mining sector



**Bobby Dhaliwal** Chief Financial Officer

Bobby is a financial consultant with a number of TSX.V listed companies in the resources sector



Christina Boddy
Corporate Secretary

Christina is an experienced Corporate Secretary, having worked with many resource issuers listed on the TSX and TSX.V

### **EGYPTIAN MANAGEMENT**



Samy Nabil Donkol Operations Manager

Samy has a business management and accountancy background with years of experience in the oilfield services sector, where he was responsible for drill rig operations



**Cherif Barakat**General and Country Manager

Cherif has more than 20 years experience in the resource space in the US, Europe and Egypt, and is the founder of Acacia Consultants and Eastern Desert Gold

# Technical Management Team





Javier Orduña Chief Geologist

Javier is an exploration and mine/development geologist with over 25 years global experience including in Saudi Arabia, Somaliland, Kazakhstan, Kyrgyzstan, Cuba, and West Africa, and started his career with Western Mining Corporation in Australia



**Paul Angus**Exploration Manager

Paul has 20 years' experience as a geologist in mineral exploration and mining, notably as a Senior Associate Exploration Geologist with SRK. He has extensive experience in the design, permitting, organisation and management of exploration programmes



**Robert Parr**Chief Operating Officer

Rob has over 30 years of mining engineering experience and management of feasibility studies, and has previously held COO roles in Africa and South America. Rob is a Competent Person for evaluating mining reserves



**Tim Neall**Consulting Geologist

Tim has been working in the mining and exploration business for over 35 years. He began his career with consulting firm Mackay Schnellmann and has worked around the world in a variety of exploration and mine development roles

### **EXPERIENCED TEAM**

Aton's expat technical team have worked in more than 30 different jurisdictions around the world with many decades of experience, including more than 20 years in Egypt alone

# **EGYPT FOCUSED**

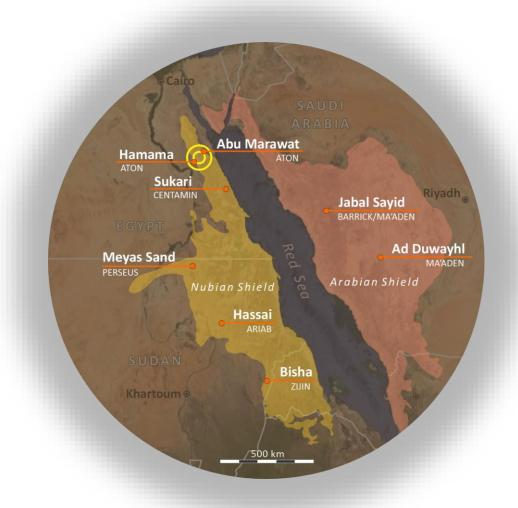
Until 2020, Aton was the only listed foreign company exploring in Egypt. Our geological team are the most experienced in Egypt, having been together since 2017, with deep knowledge of Egypt's geology

# TRACK RECORD OF DELIVERY

Aton's technical team have a track record of discovery and mine development placing it perfectly to execute Aton's strategy of developing multiple mining operations at the Abu Marawat Concession

# Arabian Nubian Shield





### UNDEREXPLORED TERRANE

Recently the Arabian Nubian Shield (ANS) has become a popular focus for modern mineral exploration. Both Egypt and Saudi Arabia have introduced new mining codes in recent years, but Egypt has been hugely under-explored up to now. The increased focus on modern exploration is already yielding results

### **ABUNDANT OUTCROP**

The ANS in Egypt is unparalleled today with its abundance of exposure and outcropping mineralisation, and this impacts the exploration methodologies used. Remote sensing tools and drone surveys are very useful, but more traditional methods such as mapping and lithogeochemical sampling are of importance. Use of these techniques leads to rapid first-pass analysis of data and early discovery

# **HOST TO TIER 1 MINES**

The ANS, spanning over 3 million km² in area is host to Tier 1 mines, including Sukari (Centamin) and Jabal Sayid (Barrick). The geological prospectivity of the ANS is very well recognised, however the lack of modern exploration to date in Egypt has hindered the development of its sector. With the recent issuance of the mining licence at Abu Marawat, Aton is well set to change this

### **LOGISTICS AND LOCATION**

The Egyptian ANS is located between the Nile and Red Sea, and the Abu Marawat Concession is ideally located in an area of excellent infrastructure

# Abu Marawat Concession



## **EXPLOITATION LEASE**

Aton Resources is the first international company to be issued a gold mining licence in Egypt for 19 years. The Abu Marawat Exploitation Lease covers the Hamama and Rodruin deposits, for a 20+10 year period, and covers an area of 57.7 km<sup>2</sup>

### MINERAL RESOURCE ESTIMATES

Aton has published NI43-101 resources at the Abu Marawat and Hamama West deposits

# **DRILLING**

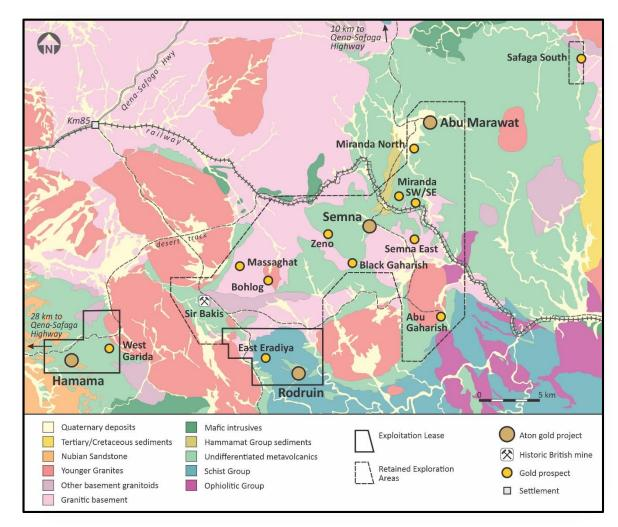
Aton has drilled *c.* 65,000m on the Concession to date, the majority at Abu Marawat, Hamama and Rodruin. In 2023, Aton carried out an 11,600m regional RC drilling programme and made a significant discovery at Semna, intersecting high grade mineralisation including 6m @ 50.07 g/t Au

# **RETAINED EXPLORATION AREAS (REA's)**

Aton has retained a further 255 km<sup>2</sup> of highly prospective exploration ground for further exploration for up to 4 years, with the plan to bring much of this into the exploitation lease, starting with Abu Marawat deposit and Semna

# **NUMEROUS DRILL TARGETS**

The Abu Marawat REA's host several untested targets including a former British mine at Sir Bakis. Aton is planning an aggressive drilling programme over many of these targets, with the long term plan to bring many of these areas into the mining licence and develop multiple mining operations over the Concession



# Key Milestones



### **MAIDEN HAMAMA MRE**

January 2017: Publication of maiden mineral NI 43-101 resource estimate at the Hamama West deposit

# **ABU MARAWAT CONCESSION**

2007: The Abu Marawat Concession Agreement is enacted into law by the

Egyptian Parliament

# **RODRUIN RC DRILLING**

October 2018: Phase 1 RC drilling programme intersects 36m @ 12.47 g/t Au in third hole, ROP-003

# MAIDEN ABU MARAWAT MRE

April 2012: Publication of maiden mineral NI 43-101 resource estimate at the Abu Marawat deposit

# RODRUIN DISCOVERY

December 2017: Aton geologists make the first new discovery of a gold deposit in more than 100 years at Rodruin

### HAMAMA WEST RC DRILLING

June 2022: A 6,200m infill programme is undertaken to further delineate the oxide resources at Hamama West

# SEMNA DRILL DISCOVERY

October 2023: New high grade Semna discovery drilled during 11,660m regional RC programme, returning intersections including 6m @ 50.1 g/t Au, 16m @ 12.0 g/t Au and 4m @ 28.4 g/t Au

# RODRUIN DD DRILLING **EXPLOITATION LEASE**

November 2021: 9,000m Phase 2 diamond drilling programme began at Rodruin, delineating oxides, and intersecting high grade Au-Ag-Cu-Zn sulphide mineralisation

January 2024: EMRA agrees the Commercial Discovery at Hamama West and Rodruin, and issues the Abu Marawat Exploitation Lease

# **COMMERCIAL DISCOVERY**

August 2023: Aton submits its report to EMRA detailing the existence of a Commercial Discovery at Hamama West and Rodruin deposits

# 3 Part Strategy





# 1. HAMAMA WEST MINE DEVELOPMENT

Aton plans to develop a starter open pit mining and heap leach processing operation at Hamama West. The Company expects to start production from Hamama West during 2026, and become a cashflow positive company



# 2. FAST TRACK SEMNA PROJECT

The high grade Semna discovery will be fast tracked, with the phase 2 diamond drilling programme to start in early February 2024. Drilling and metallurgical test work will be completed with the aim of moving to an early maiden MRE by 2025

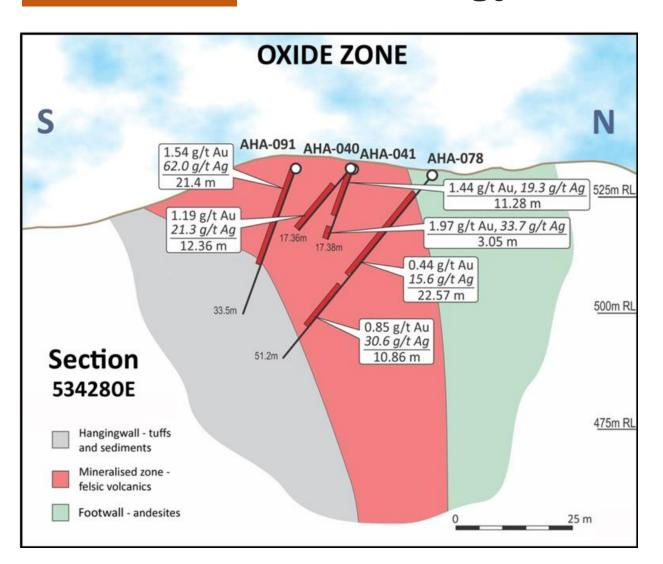


# 3. AGGRESSIVE EXPLORATION OF REA's

Aton is developing an exploration programme for the REA's, with extensive diamond and RC drilling planned for the most promising targets including the old British mine at Sir Bakis, Bohlog and Abu Marawat

# Hamama West - Geology





### **GEOLOGY**

The Hamama gold-silver-polymetallic deposit is located in the west of the Concession, in a sequence of Neoproterozoic age metavolcanic rocks. The local geology at Hamama is overturned, and consists of a stratigraphic footwall sequence of andesitic lavas and tuffs, overlain by a sequence of tuffaceous volcaniclastic and sedimentary rocks


### **MINERALISATION**

The mineralisation at Hamama is located within a distinctive stratiform mineralised silica-carbonate horizon, and is currently interpreted as a 'VMS-epithermal hybrid' deposit, formed in a very shallow depositional environment. The carbonate horizon may be related to the formation of Neoproterozoic glaciogenic "cap carbonate" rocks. The Hamama West gold oxide cap consists of a 675m long outcropping zone of gossan-hosted Au-Ag mineralisation, up to 60m wide, and *c.* 50m in depth. The highest grades occur at surface. Sulphide mineralisation has been drilled to depths of about 275m below ground level



# Hamama West - Development





### **BACKGROUND**

In January 2017 Aton published a maiden mineral resource estimate for the Hamama West deposit, which included inferred oxide and transitional resources of 72 koz of gold and 2.33 Moz in the Hamama West gold oxide cap

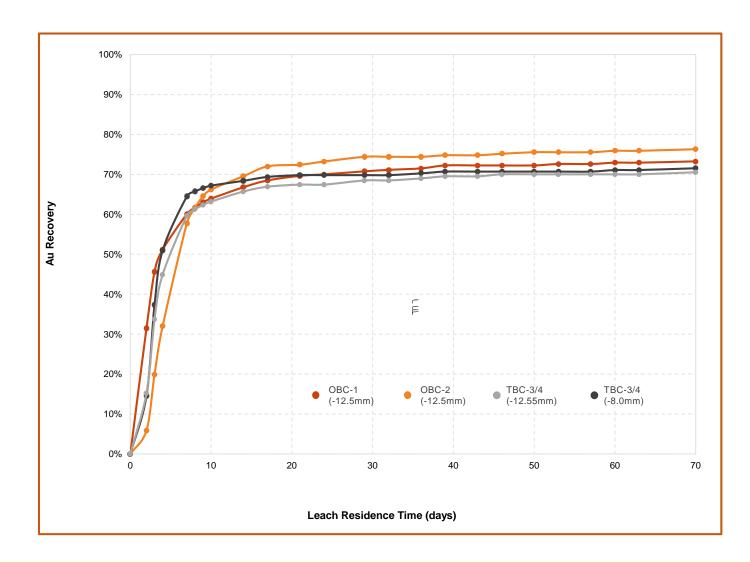
The Hamama West January 2017 MRE was based on 74 diamond drill holes. Aton has now completed a total of 13,433m of diamond drilling and 6,230m of RC drilling at Hamama

In January 2024 EMRA agreed the existence of the Commercial Discovery at Hamama West, and that it is worthy of being developed and commercially exploited



# Hamama West - Metallurgy





### **OXIDE MINERALISATION**

75.6% Au and 42.9% Ag

Average recoveries

### TRANSITIONAL MINERALISATION

72.7% Au and 36.3% Ag

Average recoveries

## AMENABLE TO HEAP LEACH PROCESSING

Column leach metallurgical testwork has demonstrated that the Hamama West gold oxide cap mineralisation is readily amenable to low capex/opex heap leach treatment. The oxide and transitional mineralisation types both have very fast leach kinetics, with approximately 65% recovery of Au after 10 days, with a long leach tail




# Rodruin



Discovered by Aton geologists in December 2017, Rodruin is the first new gold discovery in Egypt for 100 years, and has been included in the Abu Marawat Exploitation Lease. Rodruin is a gold-silver-polymetallic deposit, and bears some similarities to the Hamama deposit

The 2018 Phase 1 RC drilling programme identified near surface oxide and deeper primary sulphide mineralisation, with mineralised intersections including 56m @ 8.20 g/t Au, and 163m @ 0.90 g/t Au, both from surface. The Phase 2 diamond drilling programme was completed in December 2022 with deep sulphide polymetallic intersections including 88.6m @ 5.76 g/t Au, 42.0 g/t Ag, 0.31% Cu and 2.40% Zn and 36.9m @ 7.04 g/t Au, 47.2 g/t Ag, 0.63% Cu and 7.18% Zn



DIAMOND DRILL INTERSECTIONS						
ROD-055:	88.25m @ 1.74 g/t Au, from 25.75m depth (Aladdin's Hill)					
ROD-056:	129.5m @ 1.00 g/t Au, from surface (Spiral Pit Zone)					
ROD-062:	40.0m @ 2.32 g/t Au, from 5.2m depth (South Ridge)					
ROD-071	88.6m @ 5.76 g/t Au, 42.0 g/t Ag, 0.31% Cu and 2.49% Zn from 117.2m depth (sulphides)					
ROD-075:	36.9m @ 7.04 g/t Au, 47.2 g/t Ag, 0.63% Cu and 7.18% Zn from 117.2m depth (sulphides)					
ROD-117:	19.3m @ 7.93 g/t Au, 55.2 g/t Ag, 0.21% Cu and 1.34% Zn from 245.3m depth (sulphides)					



# Semna - RC Drilling



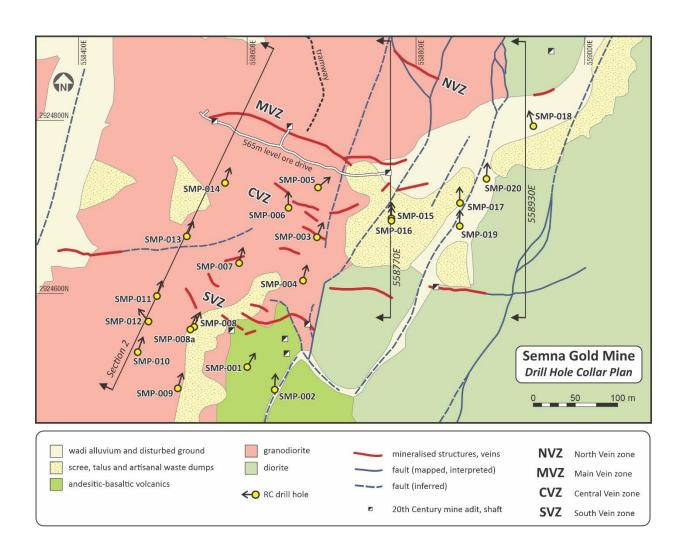
## **HISTORY**

Semna was operated by 2 British companies between 1904-1906, and briefly again in the 1950's. Since about 2019 Semna was heavily exploited by artisanal miners who the Company have now removed from the site

### **PHASE 1 RC DRILLING**

In Q3 2023, 21 RC holes for a total of 3,662m were completed. High grade structurally controlled orogenic gold mineralisation was intersected in almost all of the holes on the Main Vein zone. The mineralisation is open along strike and at depth. A follow up diamond drilling programme will commence in February 2024

SMP-003:	4m @ 28.36 g/t Au, from 136m
SMP-004:	2m @ 12.45 g/t Au, from 184m
SMP-006:	2m @ 14.20 g/t Au, from 116m
SMP-007:	2m @ 9.74 g/t Au, from 155m
SMP-013:	3m @ 4.93 g/t Au, from 155m
SMP-014:	5m @ 4.14 g/t Au, from 109m
SMP-015:	3m @ 7.11 g/t Au from 78m
SMP-016:	6m @ 50.07 g/t Au, from 75m
SMP-017:	14m @ 5.73 g/t Au, from 56m
SMP-018:	16m @ 11.98 g/t Au, from 61m
SMP-019:	9m @ 10.61 g/t Au, from 130m



# Semna - Mineralisation



### **CLASSIC OROGENIC DEPOSIT TYPE**

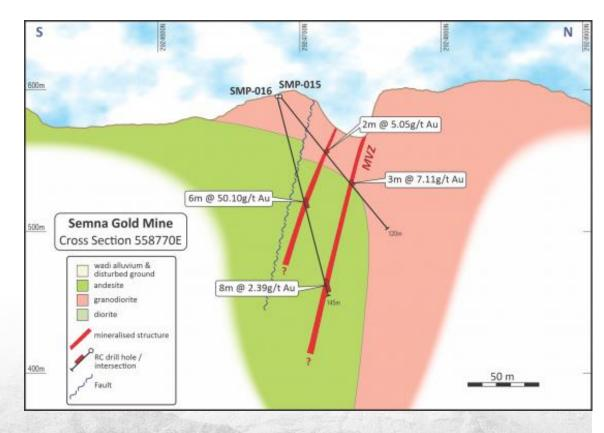
Multiple steep S-dipping shear-hosted auriferous quartz veins, with evidence for multiple mineralised structural orientations in a significant structural system. High grade mineralisation identified over a strike length of >400m, and is open at depth and along strike. The high grade Semna mineralisation contains abundant coarse gold, and occasionally elevated silver and copper





## **METALLURGICAL TESTWORK**

Whole ore leach tests have indicated exceptional gold recoveries of >97%, and gravity separation recovered >56% of the gold to concentrates. The Semna mineralisation is amenable to both conventional CIL and gravity concentration processing methods



# Retained Exploration Areas



# **SIR BAKIS**

Another early 20<sup>th</sup> century British gold mine, which exploited a high grade 1.5m wide vein underground. Surface sampling during 2017 returned assays including 150 g/t Au, 32.9 g/t Au, and 29.5 g/t Au

## **ZENO**

Multiple veins over a wide area, which have returned surface sample grades including 117.5 g/t Au, 104.5 g/t Au and 100.5 g/t Au. First pass RC drilling in 2023 returned intersections including 3m @ 9.77 g/t

# **BOHLOG**

Several zones of structurally controlled gold mineralization. Surface channel sampling has returned intersections including 16.7m @ 3.03 g/t Au, and surface samples have assayed up to 54.9 g/t Au and 48.4 g/t Au

### **ABU MARAWAT**

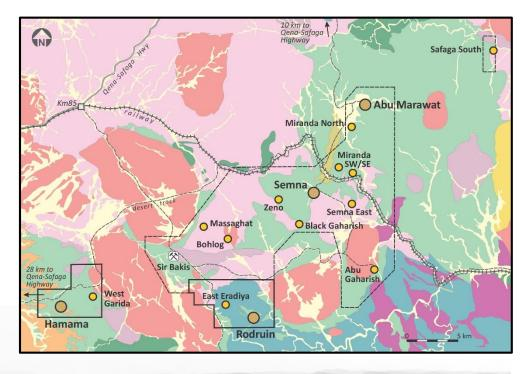
An established resource on multiple veins/structures, drilled over a combined strike length of 1,500m, and to a depth of >200m. Excellent upside potential on undrilled parts of the high grade Fin and J Vein structures

### **ABU GAHARISH**

Structurally controlled gold mineralisation over a 5km strike length along the eastern margin of the Gaharish pluton. First pass RC drilling during 2023 returned intersections including 9m @ 2.10 g/t Au

## **SAFAGA SOUTH**

Quartz veins over an area of several square kilometres, surface sampling has returned assays of up to 102.5 g/t Au and 95.7 g/t Au





# Hub and Spoke Model



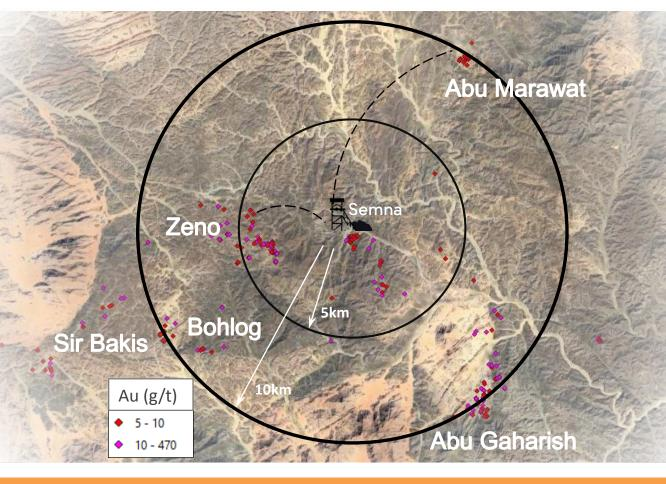
A central CIL plant at Semna would be able to process ore trucked from satellite deposits. The abundance of high grade surface mineralisation across the Concession, within close proximity of Semna, makes a 'hub and spoke' model an attractive strategy for the long term development of multiple mining operations at the Abu Marawat Concession

# **ZENO**

Zeno is an orogenic vein style Au prospect with surface samples returning grades including 117.5 g/t and 104.5 g/t Au. RC drilling in 2023 returned intersections including 3m @ 9.77g/t Au and 6m @ 4.16 g/t Au

# **BOHLOG**

Bohlog has yielded surface samples grading up to 54.9 g/t Au and 48.4 g/t Au. Aton geologists have mapped and collected abundant visible gold at Bohlog, and the high grade mineralisation has been worked recently by artisanal miners. First pass drilling is planned at Bohlog during 2024



# **ABU MARAWAT**

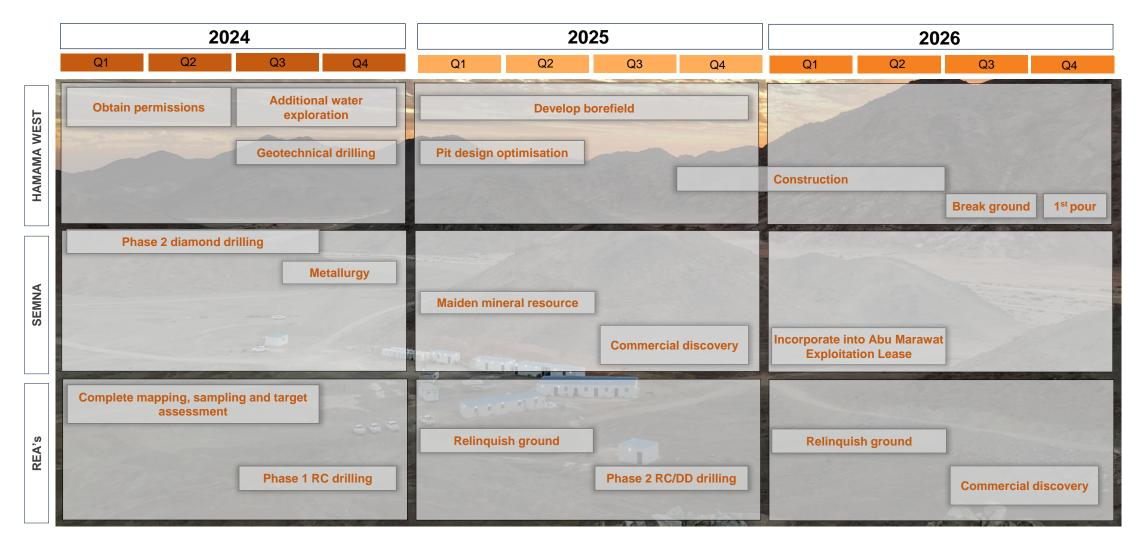
Abu Marawat is a gold-silverpolymetallic deposit with an inferred mineral resource of 2.88 million tonnes @ 1.75 g/t Au and 29.3 g/t Ag, containing 160,000 ounces of gold and 2.7 million ounces of silver. Additional drilling is planned at Abu Marawat during 2024

## **ABU GAHARISH**

Mineralisation occurs along the 5km eastern margin of the Gaharish pluton. RC drilling in 2023 returned intersections including 9m @ 2.10 g/t Au from the Abu Gaharish Main Zone

# **Timeline**





# ATON - EMRA Partnership



# 1. ABU MARAWAT EXPLOITATION LEASE

In January 2024, following a review of the Hamama and Rodruin Commercial Discovery by EMRA's technical committee, and its approval by EMRA, the Abu Marawat Exploitation Lease (AMXL) was issued for a period of 20 years, and renewable for an additional 10 years. The AMXL covers 57.7 km² over the Hamama and Rodruin deposits. This exploitation lease is enacted into Egyptian law

# 2. JV COMPANY FORMATION

Subsequent to the issuance of the AMXL a new joint venture company will be incorporated which will be 50:50 owned by Aton Resources and EMRA. This new JV company will operate the AMXL

Aton Resources will in practice act as the managing partner, with JV board approval, in much the same way that the Sukari gold mine is managed by Sukari Gold Mines Ltd with Centamin acting as the managing partner of the JV. This joint venture arrangement strongly incentivises the government to support Aton Resources towards production

# 3. PRODUCTION SHARING AGREEMENT

The AMXL will be operated under a Production Sharing Agreement model, as mandated by the Abu Marawat Concession Agreement. Under these PSA terms Aton Resources and EMRA will share 42% of annual production revenues equally, with a 3% royalty on production revenues due to the Egyptian Government. The remaining 55% of production revenues are allocated to cost recovery to Aton against historic exploration, development and exploitation



# 4. COST RECOVERY

Costs incurred during exploration, mine construction and operation are accounted for appropriately and are later recovered against production. Recovery of exploration costs are capped at 25% of production per annum. Recovery of exploitation (CAPEX and OPEX) costs are capped at 30% of production per annum. Excess revenues are distributed 60:40 in favour of EMRA

# 5. RETAINED EXPLORATION AREAS

Following the issuance of the AMXL in January 2024 Aton Resources has retained a further area of 255km² for additional exploration, for a maximum period of up to 4 years. Aton will conduct an aggressive exploration and drilling programme over the REA's, with the intention of bringing other areas to be defined as Commercial Discoveries into the AMXL during this period. This effectively gives Aton a further 4 years to continue work at areas including Semna and Abu Marawat, as well as its many other exploration targets, under its sole discretion, before bringing them into the AMXL

# Our Values



Aton Resources has worked at the Abu Marawat Concession for over 15 years and has built deep relationships with the local community and Bedouin groups. This long friendship with the traditional custodians of the desert lands in which we work enables Aton to create the bridges that underpin the strong relationship between our staff and the local community and an international Canadian-listed mining company



# More than a Social Licence to Operate

Aton's long standing in Egypt has given us a reputation in country amongst local stakeholders, which was ultimately rewarded with the issuance of the AMXL. Our strong relationships with the local Bedouin communities, Egyptian staff and authorities are crucial in this process



leading to a loyal work force and a very low level of staff turnover. We understand that training the next generation of geoscientists is crucial to the development of the minerals sector in Egypt





# **Staying Local**

Aton Resources uses local suppliers wherever possible, contributing to the local economy, and considers it good practice to maximise in-country and local spend. Aton employs its geologists, field staff and employees locally from Upper Egypt

# **Canadian Listing**

Aton Resources has been listed in Toronto since 2010 and has maintained the highest levels of corporate governance that that listing obligates. Aton routinely informs its shareholders of company developments through press releases and active social media accounts









# Capital Structure



### **ACTIVE & SUPPORTIVE SHAREHOLDERS**

Aton has strong supportive shareholders through two long standing Estonian entities OU Hektik and OU Moonrider. Both parties are strongly incentivised to succeed owning 75.9% of the company.

OU MOONRIDER	70.38%
OU HEKTIK	15.12%
TOTAL	85.50%

52-WEEK RANGE	0.15 - 0.345
MARKET CAP	19.7M
CASH	1.0M





# OFFICE (EGYPT)

14 El-Salah Ayoub St, 6th Floor, Suite 13, Zamalek, Cairo, Egypt

# **OFFICE (CANADA)**

Suite 1700, 666 Burrard Street Vancouver, BC, Canada V6C 2X8



# Appendix - Resource Inventory



			GRADE				CONTAINED METAL				
Deposit	Class	Tonnes	Au	Ag	Cu	Zn	Au	Ag	AuEq	Cu	Zn
			(g/t)	(g/t)	(%)	(%)	(koz)	(koz)	(koz)	(mlbs)	(mlbs)
Inferred Mineral Resources											
Abu Marawat	Open pit and u/g	2,879,000	1.75	29.3	0.77	1.15	162	2,713	-	49	73
Hamama West	Oxide and trans.	2,580,000	0.87	28.1	-	-	72	2,334	106	-	-
Hamama West	Sulphide	5,630,000	0.87	30.4	-	-	157	5,503	235	-	-
Total		11,089,000	1.10	29.6	0.77	1.15	391	10,550	341	49	73
Indicated Mineral Resources											
Hamama West	Sulphide	3,805,000	0.72	27.6	-	-	88	3,376	137	-	-
Total		3,805,000	0.72	27.6	-	-	88	3,376	137	-	-

Bampton, M. (2017): Hamama West Deposit, Abu Marawat Concession, Arab Republic of Egypt. NI43-101 Independent Technical Report for Aton Resources Ltd. by Cube Consulting Pty. Ltd. SEDAR published report, 20 June, 2017. [Available online at URL: <a href="https://atonresources.com/site/assets/files/1172/hamama\_west\_jan2017\_ni43-101tr\_v3\_final.pdf">https://atonresources.com/site/assets/files/1172/hamama\_west\_jan2017\_ni43-101tr\_v3\_final.pdf</a>]